

QBQ LZ Featuring Precision Face Topography

Leading-edge sealing solutions for light hydrocarbon applications



The leader in light hydrocarbon sealing technology

Today's hydrocarbon processing plants face multiple operational goals — from maintaining reliability, safety and profitability to meeting hydrocarbon emissions regulations. Light hydrocarbons present unique challenges in mechanical seal applications, where vaporization can lead to premature seal failure and impact both emissions and reliability objectives. Keeping equipment running properly in these conditions consumes maintenance time and energy.

In complex hydrocarbon plant systems, any variation can produce unexpected low vapor pressure margins, even on stable equipment. If vaporization occurs at the mechanical seal, the seal may not recover — despite attempts at vapor suppression.

Precision Face Topography

A proven approach for preventing vaporization is to address the fundamental physics of pressure and temperature on the seal faces. The Flowserve QBQ LZ seal features Precision Face Topography to satisfy the demands of light hydrocarbons, particularly at low vapor pressure margins.

Low-amplitude wave design

Smooth, low-amplitude waves are engineered specifically for light hydrocarbon fluids to provide a stable hydrodynamic effect that changes the pressure profile on the seal faces, reduces contact loads, and suppresses product vaporization (see Figure 1).

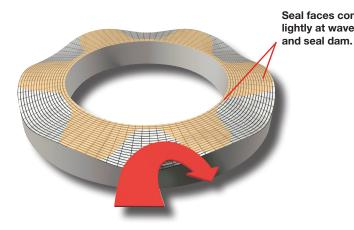
Increase reliability with low-contact loads

Low-contact loads lead to less temperature rise and allow the QBQ LZ seal to operate in services with lower vapor pressure margins than any other contacting seal face design (see Figure 2). This reduced sensitivity to vapor pressure margin increases reliability when upset conditions arise.

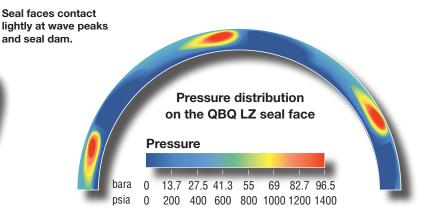
Improve startups and shutdowns

Reduced contact loading also minimizes startup torque and face damage associated with startups and shutdowns. The Flowserve QBQ LZ seal with Precision Face Topography sets new industry standards of reliability and safety margin when vapor pressure margin is scarce.

Figure 1: Wave design suppresses vaporization



Process fluid enters the wave valley, fluid is pressurized at the wave peaks, vapor is driven back into a liquid state, and fluid recirculates back into the seal chamber.



Pressure generated at the wave peaks can be several times higher than the seal chamber pressure, suppressing vaporization and maintaining stablity in the area of contact.

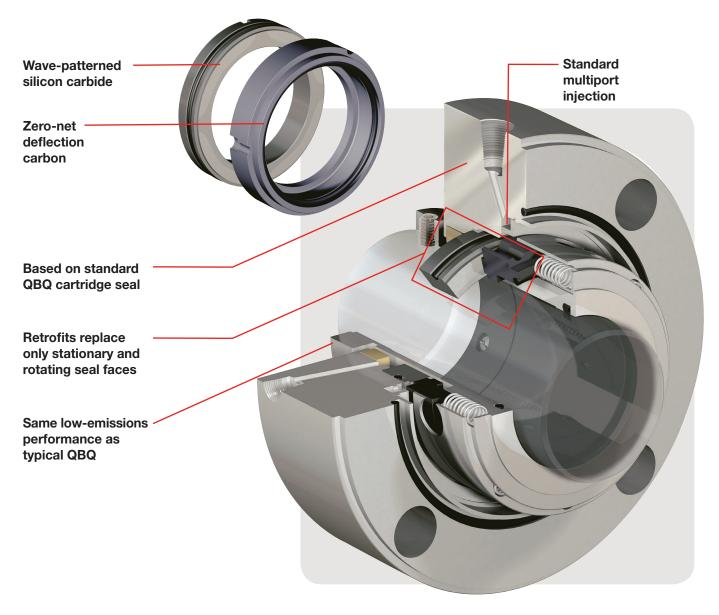
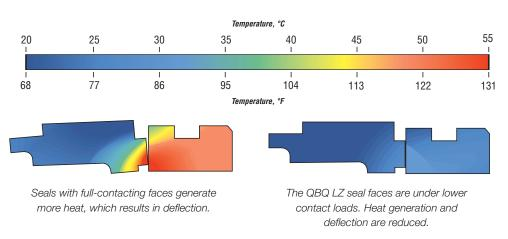


Figure 2: Cooler running faces extend seal life

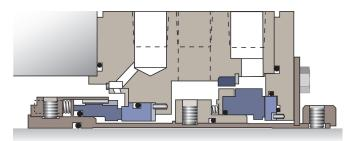




Improving your equipment reliability

The QBQ LZ seal offers these advantages:

- It extends equipment reliability, even with variable process conditions, by addressing the fundamental challenges of low vapor pressure margin light hydrocarbons.
- Its low face contact pressure means less seal-generated heat and less startup torque at the same low-emissions level of typical contacting seals.
- It utilizes Flowserve Precision Face Topography with a wave pattern custom engineered for the physical properties of low vapor pressure margin light hydrocarbons.
- It satisfies all API 682 design and qualification test requirements for unpressurized dual seal arrangements.
- It is based on standard QBQ seals, so retrofits easily solve existing low vapor pressure margin problems and new applications start with minimal inventory impact.
- Arrangement 2 QBQ LZ seal with dry running GSL containment seal provides near-zero emissions sealing.



QBQ LZ/GSL dual seal

Standard operating limits

Temperature -40°C to 203°C (-40°F to 400°F)

Pressure 0 to 51.7 bar (0 to 750 psi)

Speed 6.1 to 22.9 m/s (20 to 75 fps)

Specific gravity 0.40 to 0.60

Vapor pressure

0.34 to 3.4 bar (5.0 to 50 psi)

margin

Shaft size 44.45 to 130.2 mm

(1.750 to 5.125 in)

Headquarters

Flowserve Corporation 5215 North O'Connor Blvd. Suite 2300

Irving, Texas 75039-5421 USA Telephone: +1 937 890 5839

USA and Canada

Kalamazoo, Michigan USA Telephone: +1 269 381 2650

Europe, Middle East, Africa

Etten-Leur, The Netherlands Telephone: +31 765 028 200

Asia Pacific

Singapore

Telephone: +65 6544 6800

Latin America

Mexico City

Telephone: +52 55 5567 7170

FSD216a (E/AQ) July 2019

Flowserve Corporation has established industry leadership in the design and manufacture of its products. When properly selected, this Flowserve product is designed to perform its intended function safely during its useful life. However, the purchaser or user of Flowserve products should be aware that Flowserve products in light be used in numerous applications under a wide variety of industrial service conditions. Although Flowserve can provide general guidelines, it cannot provide specific data and warnings for all possible applications. The purchaser/user must therefore assume the ultimate responsibility for the proper sizing and selection, installation, poperation, and maintenance of Flowserve products. The purchaser/user should read and understand the Installation Instructions included with the product, and train its employees and contractors in the safe use of Flowserve products in connection with the specific application.

While the information and specifications contained in this literature are believed to be accurate, they are supplied for informative purposes only and should not be considered certified or as a guarantee of satisfactory results reliance thereon. Nothing contained herein is to be construed as a warranty or guarantee, express or implied, regarding any matter with respect to this product. Because Flowserve is continually improving and upgrading its product design, the specifications, dimensions and information contained herein are subject to change without notice. Should any question arise concerning these provisions, the purchaser/user should contact Flowserve Corporation at any one of its worldwide operations or offices.

©2019 Flowserve Corporation. All rights reserved. This document contains registered and unregistered trademarks of Flowserve Corporation. Other company, product, or service names may be trademarks or service marks of their respective companies.