

DHTW/UHTW Series Custom engineered seals

for heavy duty applications





DHTW and UHTW mechanical seals are custom engineered to deliver exceptional reliability in high energy, critical pumping applications. DHTW and UHTW seals are balanced, flexible stator cartridge seals available in single or dual seal configurations.



Versatile design tailored for the application

DHTW and UHTW seals reflect the pinnacle of mechanical seal engineering expertise, design detail, and years of successful experience. DHTW and UHTW seals are a solid platform, providing superior design flexibility to address a wide range of challenging applications including boiler feed, boiler circulation, oil field injection, and pipeline services. An extensive array of design features enables custom configured solutions to maximize equipment uptime and availability in critical services.

Exclusive features offer unique solutions

Reliable sealing under high duty conditions including pressure up to 207 bar (3000 psi) and rotating speed up to 76 m/s (250 fps) is a fundamental quality of DHTW and UHTW seal designs. While UHTW and DHTW seals share the same core seal components, DHTW seals have a high performance pumping feature integrated around the rotating seal face. In high temperature services, DHTW seals establish high flow rates for effective fluid circulation through a seal cooler. In dual seal applications, DHTW seals circulate enough fluid to satisfy cooling requirements.

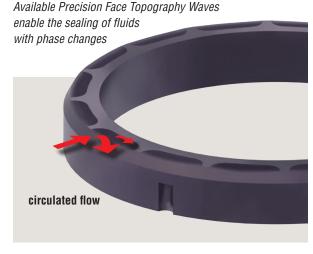
After careful consideration of an application's full operating window, every aspect of the seal design from seal faces to drive mechanisms to adaptive hardware is optimized to sustain a stable fluid film at the seal faces for long term, reliable operation.

Sealing the full range of hot water pump conditions in power plants is well within the capabilities of DHTW seals. When ultra-pure, low conductivity feed water creates conditions for electrically-induced corrosion, DHTW seals employ an anti-electro-corrosion package to minimize seal generated electrical corrosion damage in critical seal areas. The package includes special seal face treatments and materials, face isolation rings, and a grounding throttle bushing.

Our exclusive anti-electro-corrosion package can eliminate the pitting damage shown in this untreated seal face



Sealing fluids such as CO₂, ethane, and ethylene in their supercritical phase requires a targeted solution to address a complex mix of gas-like and liquid-like properties. UHTW/GSLW dual seals for supercritical fluids utilize Flowserve's Precision Face Topography to provide hybrid gas and liquid performance without significant auxiliary systems. Hydrodynamic face features enhance load support and lower heat generation to minimize atmospheric emissions and icing. The bi-directional seal design includes a non-contacting GSLW containment seal capable of sealing full process pressure.



Handle high temperatures, slow roll, and hot standby with high performance circulating features

Engineered as a cooperating system within DHTW seals, the pumping feature, volute geometry, port location, port size, and flow path work together to deliver optimum cooling to the seal faces through piping plans 23, 52, and 53 at all operating speeds.

Single DHTW seal shown with isolation bushing inboard and fixed throttle bushing outboard

Withstand torque from high viscosity fluids and high speeds with robust drive engagement

DHTW and UHTW seals use a unique T-drive in combination with multiple drive pins deeply engaged in the seal faces. The design lowers stresses on the seal faces and resists damage from vibration and high startup torque.

Secondary containment options increase equipment uptime

Atmospheric bushings or a GSL containment seal provide leakage restriction and an access point for seal health monitoring.

Purpose-engineered seal faces govern all loading influences to minimize leakage and maximize seal life

Using advanced computer modeling techniques, the seal face geometry, surface profile and contact points are optimized for specific applications to provide unmatched performance. Dynamic modeling assures pressure, temperature and centrifugal effects balance for zero net deflection.

Enhanced Finite Element Analysis predicts temperature and pressure response



Maintain consistent performance by securing the balance ratio in a flexible stator design

Seal face balance ratio must be precisely controlled to achieve reliable operation in high speed services. DHTW and UHTW seals set the balance ratio behind the stationary face to best manage thermal effects and equipment dynamics.

Materials of Construction

Metal Components Stainless Steel

Rotating Face Silicon Carbide, Tungsten Carbide

Stationary Face Carbon, Silicon Carbide

Gaskets Fluoroelastomer,

Perfluoroelastomer, EPDM or Nitrile

Operating Parameters

Pressures up to 207 bar (3000 psi)

Temperatures -40 to 371°C (700°F)

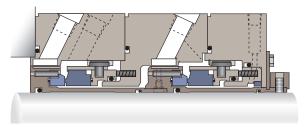
Speed up to 76 m/s (250 fps)

Shaft Sizes 25.4 to 228.6 mm

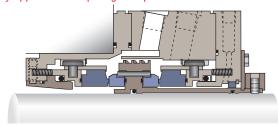
(1.000 to 9.000 inch)



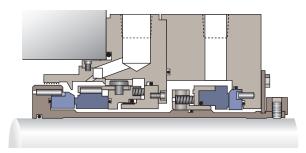
Dual DHTW/DHTW, face-to-back seal suitable for high pressure boiler circulation pumps



Dual DHTW/DHTW, face-to-face seal suitable for heavy duty applications requiring zero process emissions



Dual UHTW/GSLW, face-to-back seal suitable for higher pressure flashing fluids such as CO2, ethane, ethylene, and LPG



FSD140eng REV 05-17 Printed in USA

To find your local Flowserve representative

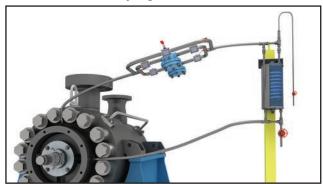
and find out more about Flowserve Corporation, visit www.flowserve.com

Flowserve Corporation has established industry leadership in the design and manufacture of its products. When properly selected, this Flowserve product is designed to perform its intended function safely during its useful life. However, the purchaser or user of Flowserve products should be aware that Flowserve products might be used in numerous applications under a wide variety of industrial service conditions. Although Flowserve can provide general guidelines, it cannot provide specific data and warnings for all possible applications. The purchaser/user must therefore assume the ultimate responsibility for the proper sizing and selection, installation, operation, and maintenance of Flowserve products. The purchaser/user should read and understand the Installation Instructions included with the product, and train its employees and contractors in the safe use of Flowserve products in connection with the specific application.

While the information and specifications contained in this literature are believed to be accurate, they are supplied for informative purposes only and should not be considered certified or as a guarantee of satisfactory results by reliance thereor Nothing contained herein is to be construed as a warranty or guarantee, express or implied, regarding any matter with respect to this product. Because Flowserve is continually improving and upgrading its product design, the specifications, dimensions and information contained herein are subject to change without notice. Should any question arise concerning these provisions, the purchaser/user should contact Flowserve Corporation at any one of its worldwide operations or offices.

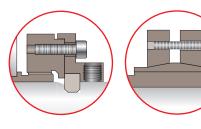
© 2017 Flowserve Corporation

DHTW seal with Piping Plan 23



Shown with the Flowserve 682 Seal Cooler and redundant Magnetic Separators

Available high pressure drives



Split ring

Shrink disc

USA and Canada

Kalamazoo, Michigan USA Telephone: 1 269 381 2650 Telefax: 1 269 382 8726

Europe, Middle East, Africa

Roosendaal, The Netherlands Telephone: 31 165 581400 Telefax: 31 165 554590

Asia Pacific

Singapore

Telephone: 65 6544 6800 Telefax: 65 6214 0541

Latin America

Mexico City

Telephone: 52 55 5567 7170 Telefax: 52 55 5567 4224