

SIHI[®] LEMD Compact Liquid Ring Vacuum Pump



Experience In Motion

Reduced lifecycle cost and increase reliability in industrial vacuum pump applications

The SIHI® LEMD range of close-coupled liquid ring vacuum pumps delivers dependable vapor, gas and liquid carryover performance with outstanding reliability in even the toughest applications. Engineered to eliminate unnecessary complexity and use standard electric motors, this robust pump boasts a low total cost of ownership and long service life. Maintenance is easy and spare parts inventory requirements are minimal. And, it's compact proportions are ideal for installations with limited space.

But that doesn't mean it's not versatile. The LEMD vacuum pump is able to tackle a broad range of industrial applications — from basic vapors and gases to thermally sensitive and explosive media. Special configurations are available for applications that require steam condensation and additional liquid carryover.

The SIHI LEMD vacuum pump is available in single-stage designs with suction capacities up to 450 m³/h (265 cfm) and suction pressures from 33 to 1013 mbar (24 to 760 Torr) without additional boosting equipment. The working range can be extended down to 8 mbar (6 Torr) by connecting a gas ejector to the pump.

Typical industries

- Health care
- Food and beverage
- Polymers
- Ceramics
- Textiles
- Pulp and paper
- Electronics

Typical applications

- Sterilization
- Drying
- Degassing
- Deodorization
- Deoxygenation
- Filtration
- Transfer



Benefits summary

- Superior vapor and gas handling performance
- Cool operation with near isothermal compression
- High volumetric flow rate
- Application versatility

- Outstanding reliability
- Extended service life
- Simple maintenance
- Corrosion-resistant impeller
- Additional liquid carryover
- Low spare parts inventory requirements
- Small footprint
- ATEX Category 2 without flame-arresters

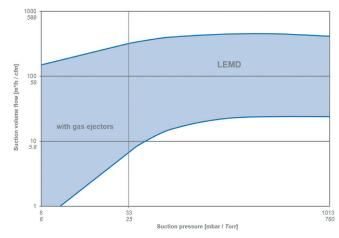
Operating parameters

- Suction volume flow: up to 450 m³/h (265 cfm)
- Suction pressure: 33 to 1013 mbar (24 to 760 Torr)
- Inlet gas temperature: up to 200°C (392°F)

Interchangeability with LEM series

- Same pump performance
- No impact on system performance
- No process changes necessary


Performance envelope





SIHI LEMD: performance through design

The SIHI LEMD compact, single-stage vacuum pump is expressly designed for the varied vacuum applications found in health care, food and beverage processing, plastics production and other general industries. Available in eight sizes with discharge outlets from 25 to 65 mm (1 to 2.5 in), the LEMD offers outstanding application versatility without compromising performance or reliability. And, its robust but simple design keeps total cost of ownership and maintenance requirements low.



Standard electric motors

The SIHI LEMD uses standard electric motors to provide application flexibility. It easily accommodates different voltages, frequencies and protection classes. Off-the-shelf availability means lead times are short and downtime is minimized.

- IMB 34 and 35 standard design
- IEC IE3, IE4 and NEMA premium efficiency
- Compliant with multiple global standards, including: ATEX, CSA, UR and CC

Near-isothermal compression increases safety

The LEMD vacuum pump safely handles thermally sensitive and explosive media because it is engineered for near-isothermal compression. That means process temperatures stay under control and risks are reduced.



Compact and configurable

The small footprint of the SIHI LEMD pump is ideal for installations where space is limited. Configurable inlet and outlet connections simplify installation.

- Threaded inlet and outlet connections at the vertical, 45°, 90° (with adapters) or horizontal position are available for all sizes up to 105 m³/h (62 cfm)
- Flanged inlet and outlet connections are available in sizes from 105 m³/h to 450 m³/h (62 to 265 cfm)

Maintenance friendly

The LEMD has been engineered to reduce complexity. That improves reliability and simplifies maintenance.

- Motor bearings greased for lifetime
- Long-life mechanical seal
- O-ring sealing
- Corrosion-resistant impeller

ATEX-ready design

ATEX-ready design requires no special piping, adaptors or fittings so installation is fast and easy. Montoring devices are easily fitted. Enables simple and cost-effective monitoring for ATEX up to Zone 1.

- Built-in measurement connections
- Level monitoring for startup
- Temperature monitoring during operation



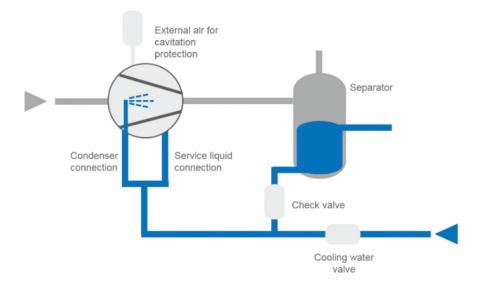
Special configurations

Steam condensation for sterilization

For the sterilization process in the health care industry, the SIHI LEMD Steam vacuum pump is available. This special configuration is able to condense steam internally, with peak condensing power to 100 kW. Installation of a plate-type condenser and piping is not required, resulting in lower installation costs and space savings.

Features

- Integrated pre-condenser with high performance up to 100 kW
- External condenser can be omitted
- Up to 40% less water consumption than systems with external condenser
- Installation ease with fewer sensors and valves plus simplified controls

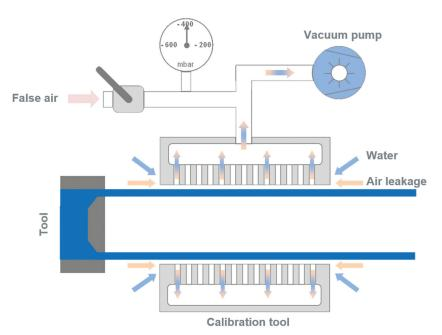


Additional liquid carryover for calibration

For profile calibration in rubber and plastics manufacturing, Flowserve offers the SIHI LEMD Cavac. This special configuration is able to handle high quantities of additional liquid carryover without a liquid-gas separator. The SIHI LEMD Cavac can operate down to 20 Hz, reducing energy consumption significantly.

Features

- Liquid carryover up to 4 m³/h (2.35 cfm)
- Up to 70% reduction in power consumption for improved production efficiency
- No additional liquid pump needed
- Reduced piping and labor requirements for installation



Available condition and performance monitoring

Condition monitors

Cost-effective, long-range wireless data acquisition and transmission, providing information for equipment maintenance optimization.



Predictive analysis

High-speed data acquisition and predictive analytic capabilities for flow control equipment.



Insight platform

Cloud-based or locally hosted platform leveraging deep predictive analytics based on both OEM engineering algorithms and machine learning to help optimize system performance, better understand potential failure modes, and help avoid unplanned downtime. Not only can you now know when an asset might fail, but also how it might fail.





Flowserve Corporation 5215 North O'Connor Blvd. Suite 2300 Irving, Texas 75039-5421 USA Telephone: +1 937 890 5839

PS-110-7a (E/A4) July 2019

Flowserve Corporation has established industry leadership in the design and manufacture of its products. When properly selected, this Flowserve product is designed to perform its intended function safely during its useful life. However, the purchaser or user of Flowserve products should be aware that Flowserve products might be used in numerous applications under a wide variety of industrial service conditions. Although Flowserve can provide general guidelines, it cannot provide specific data and warnings for all possible applications. The purchaser/user must therefore assume the ultimate responsibility for the proper sizing and selection, installation, particulion, and maintenance of Flowserve products. The purchaser/user should read and understand the Installation Instructions included with the product. and train its employees and contractors in the safe use of Flowserve products in connection with the specific application.

While the information and specifications contained in this literature are believed to be accurate, they are supplied for informative purposes only and should not be considered certified or as a guarantee of satisfactory results by reliance thereon. Nothing contained herein is to be construed as a warranty or guarantee, express or implied, regarding any matter with respect to this product. Because Flowserve is continually improving and upgrading its product design, the specifications, dimensions and information contained herein are subject to change without notice. Should any question arise concerning these provisions, the purchaser/user should contact Flowserve Corporation at any one of its worldwide operations or offices.

©2019 Flowserve Corporation. All rights reserved. This document contains registered and unregistered trademarks of Flowserve Corporation. Other company, product, or service names may be trademarks or service marks of their respective companies.

flowserve.com